

Warewashing green&clean multi-rinse Rack Type, Energy Saving Device,ZERO LIME, medium dryer, electric,200r/h,R>L



Item No.

Unit to be multi-rinse rack type dishwasher with dryer. Operating direction left to right or right to left. Featured built-in Energy Saving Device (ESD) recovers the heat inside the machine to heat up incoming cold water to the boiler. ZERO LIME device automatically de-scales the whole hydraulic circuit and all washing & rinsing chambers. Multi-rinse area with built-in Wash-Safe Control system and rinse booster pump augrantees constant rinse pressure. CLEAR BLUE filtering system removes majority of soil from the wash water to ensure clean water for long time. Included medium pre-wash zone works with cold water of max. 40 °C. Maximum Water Contact (MWC) wash arms are positioned along the full length of the wash tank. Washing is done with water circulating at 55-65°C. Final rinsing is done with clean water heated up to 85°C that is re-used in several phases in pre-rinse at around 70°C. Multi-rinse with double rinse tanks and multi rinse arms re-uses rinsing water several times to ensure hygiene on washed wares. Constant 0.4 liter/rack rinse water consumption of cold water in any conveyor speed. Three conveyor speeds are selectable by the operator, one for maximum capacity, one compliant to DIN 10510 and one certified according to NSF/ANSI 3. Included medium dryer provides completely dry dishes using both external and internal air. Intuitive touch screen control panel provides easy communication on different levels. Easy drain of water done through control panel. Standard end of the day self cleaning cycle and sanitation cycle both including internal side of the door. Modularity allows split delivery, customization and upgrade on-site and over time

APPROVAL:

ГЕМ #	
10DEL #	
IAME #	
IS #	
IA #	

Main Features

- CLEAR BLUE filtering system removes soil from the wash water providing cleaner water and highly active detergent thus ensuring better washing performance and lower running costs.
- Built-in WASH-SAFE CONTROL system raises water temperature to 85°C to sanitize the rinse water. No external boiler is required. Built-in air break and rinse booster pump ensure constant temperature and pressure throughout the rinsing cycle regardless of the inlet water condition.
- Deep drawn pressed wash tank with fully rounded corners, sloped towards the drain to prevent dirt build up provides fast drainage in only a few minutes. Pressed wash tank with no welded points offer a guaranteed water tight solution.
- Maximum capacity per hour of 200 racks easy to switch to DIN 10510 or NSFANSI 3 compliant speed.
- Three conveyor speeds can be selected through the control panel by the operator and customized on site.
- Pre-wash section uses cold water so food remains are not "baked" onto the plates in order to have better pre-wash performance.
- Maximum Water Contact (MWC) wash arms are positioned along the full length of the wash tank.
- Multi-rinse arms in combination with double rinse tanks re-use final rinsing water in several phases to ensure hygiene and complete detergent removal on the washed wares.
- Drying zone removes most of water from the crockery through a high powered fan that extracts dry air from outside mixing it with the internal air, thus providing dry plates at a temperature cool enough to handle safely.
- Built-in drain valve in the tanks allows automatic dump and fill to refresh the water in the tank without any interruption of the washing process.
- Intuitive touch screen control panel features userfriendly display to easily operate the machine and to monitor machine status. Three different levels of interaction are available each show relevant messages and information to the operator, the general maintenance staff and the authorized service partners.
- Automatic drain, clean and sanitize cycles featured as standard. The internal chambers, including the internal doors are completely cleaned or sanitized avoiding bacteria proliferation for maximum hygiene and reducing manual work/ time for operator.
- Self-draining wash pumps provide maximum hygiene and all wash and rinse zones drain automatically at the push of a button.
- All internal components: wash and rinse arms, tank filters, curtains can be easily removed for cleaning.
- IP25 protection against water jets, solid objects and small animals (larger than 6 mm).
- Large counter balanced inspection doors allow unrestricted all-round access to the wash and rinse area. Door is insulated with injected foam. This adds strength as well as reduces noise and heat loss.

Experience the Excellence www.electroluxprofessional.com



- Adjustable feet for full access underneath the machine for cleaning.
- the machine.
- Unit equipped with USB port making it simple to read data such as machine identification, counters and consumption, • 1 of Kit splash hood for rack type with PNC 865280 components, devices and alarm logs. Machine parameters can be uploaded and downloaded and firmware updated. • 1 of Kit delime for rack type
- Automatic back-up mode is activated when a failure occurs. Guided troubleshooting for fast fixes including 300 precises notifications and 23 easy-to-follow processes.

Construction

- Modularity design allows the machine not only be Medium pre-wash zone for disassembled for delivery and re-assembled at customer's site, but also to be customized and upgraded on-site and over time.
- All main components made in heavy duty anti-corrosive 304 type stainless steel: external front, side panels and ullet internal chambers, wash and rinse arms, doors and rack transportation system.
- Dishwasher structure is held together with a solid 50 x 50 mm stainless steel frame to provide long-term sturdiness.
- All electric components are put in one IP65 central box isolated from water and steam to ensure high reliability.
- External pre-arrangement for inlet water, drain water, detergent & rinse aid connections for fast and easy • Grid undershelf for Hot Air Blower, 555 PNC 863229 installation on both sides of the unit.
- The unit is built on modularity concept for easy to add prewash, wash and up to 2 dryer modules onsite.
- Table-to-table length, 2900mm.

Sustainability



- ZERO LIME Device as a fully automatic cycle ensures total scale removal from the boiler, the hydraulic circuit, the • Inclined extension table for splash washing chamber and the rinsing chamber allowing ultimate performances and lower energy consumption • Kit splash hood for rack type with ESD PNC 865280 thanks to highly efficient heating elements.
- Built-in Energy Saving Device (ESD) utilizes the hot steam generated by the machine in the rinse and wash tanks to heat up incoming cold water up to 55°C before entering the boiler, thus saving energy.
- Multi-rinse technology guarantees rinse water consumption
 Kit water meter of 0.4 liters/rack regardless of the conveyor speed to ${\scriptstyle ullet}$ ensure low energy, water, detergent and rinse aid consumption.
- All chambers without internal pipes and therefore no hidden dirt traps.
 Kit of splash panel to change on the splash hood for 90° and 180° curve hidden dirt traps.
- Auto-start/stop equipped in different zones ensures that the zone runs only when a rack is passing through it. This $\, {}^{ullet}$ reduces water, energy, chemical consumption and noise.

Included Accessories

- Splashhood at the entrance avoids water spilling outside 1 of Medium drying zone with door for PNC 535038 green&clean Multi Rinse Rack Type Dishwasher
 - ESD
 - PNC 865282

Optional Accessories

- Medium hot air blower zone without PNC 534056 door for green&clean Multi Rinse Rack Type Dishwasher
- PNC 535036 green&clean Multi Rinse Rack Type Dishwasher with Energy Saving Device, ZERO LIME Device, WRAS/ Watermark approval Large pre-wash zone for green&clean PNC 535037 Multi Rinse Rack Type Dishwasher with
- Energy Saving Device, ZERO LIME Device, WRAS/Watermark approval
- Medium drying zone with door for PNC 535038 green&clean Multi Rinse Rack Type Dishwasher
- Plain undershelf with hole for drain for PNC 863228 Hot Air Blower, 560 mm
- mm
- Kit to adapt motorized table with PNC 865232 green&clean Rack Type - Europe, UK, M.E., Africa, Asia, Latin America, Oceania
- PNC 865253 Inclined extension table for roller conveyor
- PNC 865254 hood
- Kit to convert pre-wash module to PNC 865281 wash module
- Kit water softener for Rack Type PNC 865284 dishwasher
- PNC 865286 Kit electronic connection for PNC 865290 motorized table and remote pre-wash
- module PNC 865291 table
- Pair of legs for long conveyors PNC 865477 connected directly to the Rack Type Dishwasher with hot air blower
- Lateral panel (to be used instead of PNC 865489 splash hood on Rack Type with ESD)
- HACCP cable connection for Rack PNC 865490 Type dishwasher
- Kit water softener and reverse osmosis PNC 865494 for Rack Type Dishwasher
- Ethernet board (NIU-LAN) for PNC 922696 green&clean Rack Type Dishwashers



Warewashing green&clean multi-rinse Rack Type,Energy Saving Device,ZERO LIME,medium dryer, electric,200r/h,R>L

2260 mm

Electric		Shipping height: Shipping width:
Supply voltage: 535052 (EMR20MEREW) Default Installed Power: Electrical power min: When the machine runs at DII Energy consumption:	29.6 kWh	Shipping depth: Shipping volume: Reference norm u IEC60335-2-58 a Table to table dis Air Emission:
At average working condition Wash tank heating elements: Triple tank heating elements: Boiler heating elements: Wash pump size:	14 kW 7 kW 5 kW 1.5 kW	Air flow (top, exit Air temperature: Air humidity (top, The data is measu r.h. ambient condi refer only to the m Latent heat:
Rinse pump size (final, duo, triple): Water:	0.55 / 0.32 / 0.32 kW	Sensible heat: This model require attached "Recom
Inlet water line size: Inlet cold water line size:	G 3/4" G 3/4"	Sustainability
Drain line size: Inlet water supply pressure: Inlet water supply temperature (wash and	50mm 1.5-6 bar	Rinse water cons max. speed: Noise level:
rinse): The higher the temperature, th Recommended temperature:		
Inlet water supply temperature (rinse and pre- wash): Inlet water supply hardness: When below 7°fH/4°dH specie	5 - 30 °C 0 °fH / 0°dH	
are needed. Flow rate of wash pump: Peak rate of drain flow:	500 l/h	
Wash tank size: Duo rinse tank size: Triple rinse tank size: Rinse water consumption:	1.8 l/s 70 l 20 l 20 l	

Key Information:

Shipping weight:

200 racks/3600dishes
148 racks/2664 dishes
130 racks/2340 dishes
55 - 65 °C
75-80 °C
85 °C
70 - 75 °C
3200 mm
895 mm
ily, the depth can be ng the control box and the
2020 mm
2095 mm
530 mm
490 mm
588 kg

657 kg

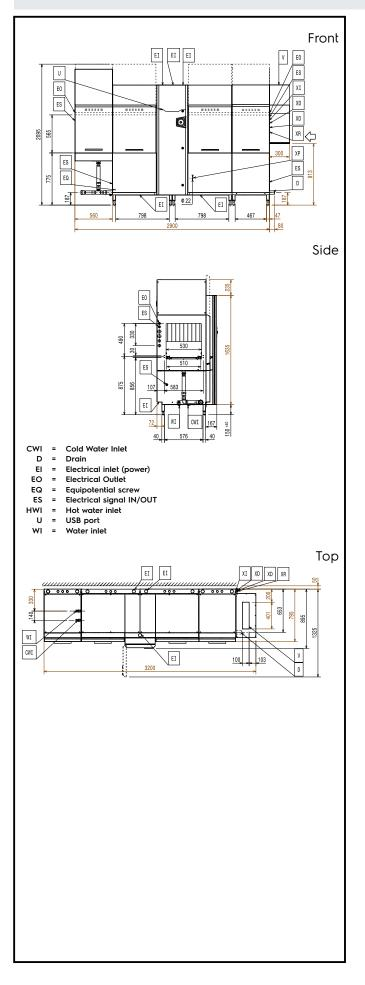
Shipping width:	1040 mm		
Shipping depth:	3990 mm		
Shipping volume:	9.38 m³		
Reference norm used to measure the noise: IEC60335-2-58 annex AA.			
Table to table distance:	3200 mm		
Air Emission:			
Air flow (top, exit):	86 / 15 m³/h		
Air temperature:	27 - 45 °C		
Air humidity (top, exit):	100 / 100 % r.h.		
The data is measured at exha r.h. ambient conditions, 18°C ir refer only to the machine.			
Latent heat:	6900 W		
Sensible heat:	4700 W		
This model requires a ventilati attached "Recommended Exh	on hood. Please refer to the aust Hood Design".		

Sustainability

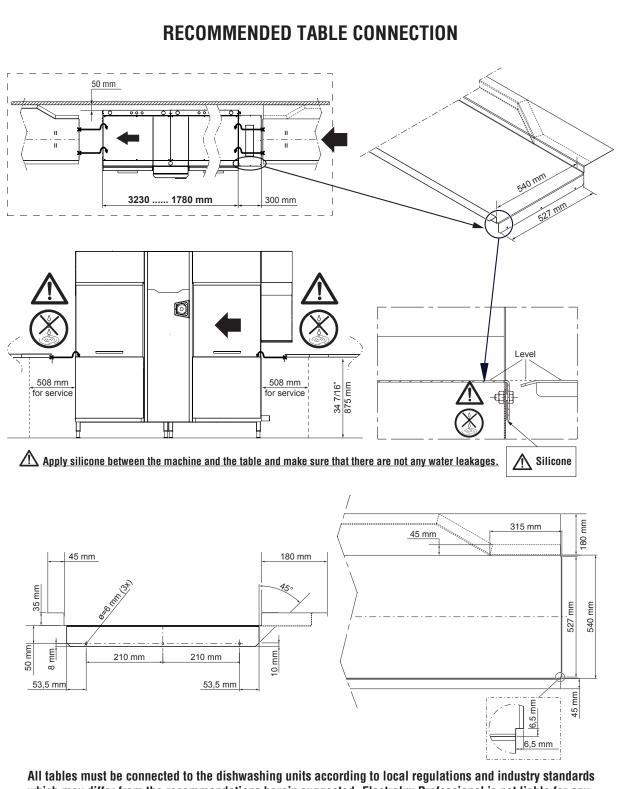
Rinse water consumption at	
max. speed:	80 l/h
Noise level:	<62 dBA



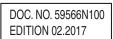
Warewashing green&clean multi-rinse Rack Type,Energy Saving Device,ZERO LIME,medium dryer, electric,200r/h,R>L



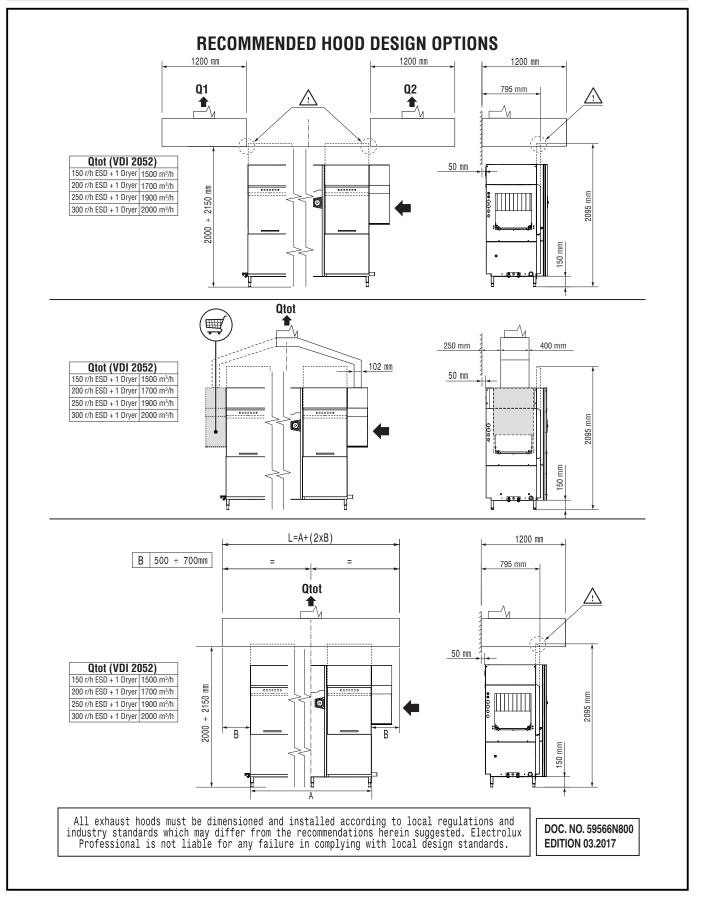




All tables must be connected to the dishwashing units according to local regulations and industry standards which may differ from the recommendations herein suggested. Electrolux Professional is not liable for any failure in complying with local design standards.







WaterMark

Warewashing green&clean multi-rinse Rack Type,Energy Saving Device,ZERO LIME, medium dryer, electric,200r/h,R>L The company reserves the right to make modifications to the products without prior notice. All information correct at time of printing.

